# Community Forums: Understanding Governor Brewer's Medicaid Plan

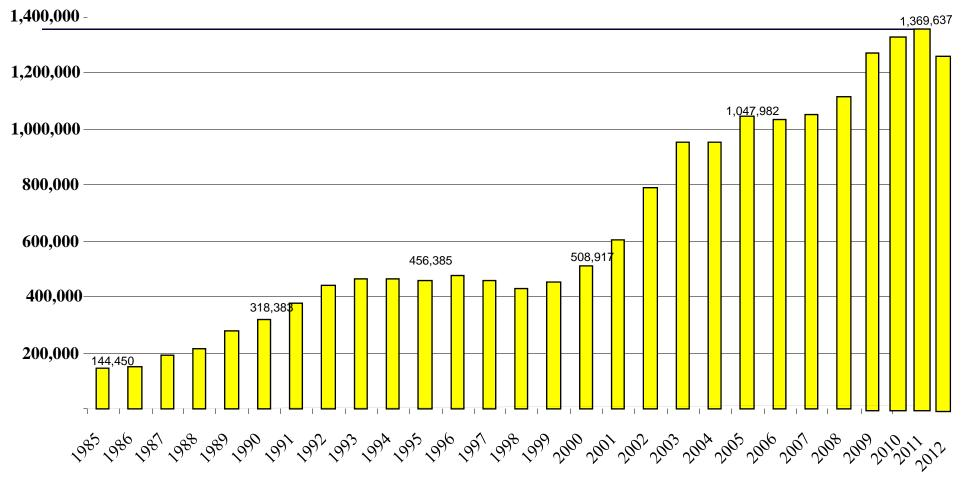


# 100% Federal Poverty Level (2013)



#### AHCCCS Population as of July 1, 2012

1985 - 2012



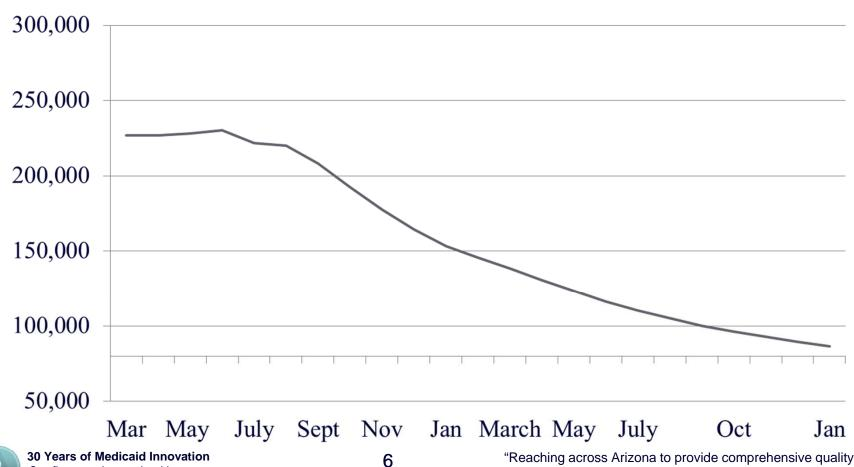
## AHCCCS Coverage History

- □ Mid 1990s Governor Symington proposed eligibility increase to 100% FPL to leverage state only spending
- □ 1996 Initiative approved by voters after lack of support by legislature
- □ 2000 Initiative passed by voters after State unable to implement 1996 initiative
- □ 2001 coverage up to 100% FPL implemented
- □ 2010 ACA passes; Medicaid coverage up to 133% FPL
- □ 2011 State imposes freeze insufficient resources
- □ 2012 US Supreme Court ruling on ACA

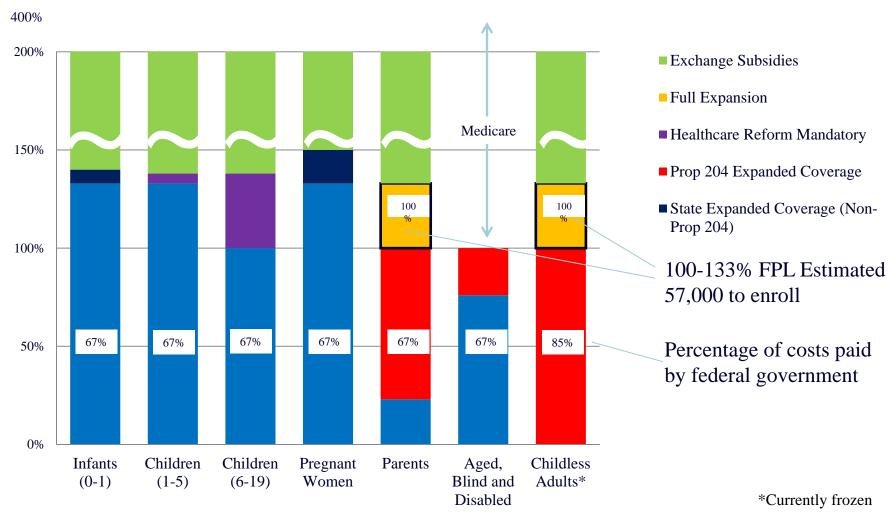
#### **AHCCCS** Reductions

- □ To address the budget crisis associated with the Great Recession, \$2.5 Billion in annual reductions were made to AHCCCS program.
  - Provider Reimbursement up to 15%
  - Benefits eliminate/limit nearly all optional benefits
  - Eligibility Froze enrollment for childless adults and KidsCare; phased out spend down
  - Administrative reductions 30% decrease in staffing
  - Cost Sharing maximized at/above federal requirements

### Prop. 204 Childless Adult Population

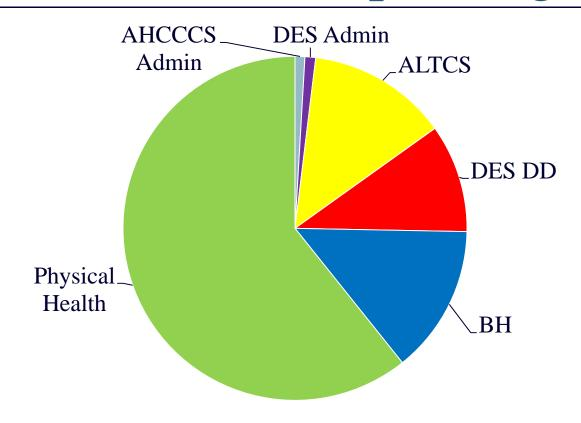


#### Medicaid and ACA Populations





# FY 2013 Medicaid Spending



#### Governor's Medicaid Plan

- □ In her State of the State Governor Brewer called for the legislature to restore Proposition 204 coverage and provide coverage up to 133% FPL.
- ☐ This would provide coverage for about 300,000 Arizona's statewide.
- Proposal would provide about \$1.7 billion in federal funds to support healthcare in AZ

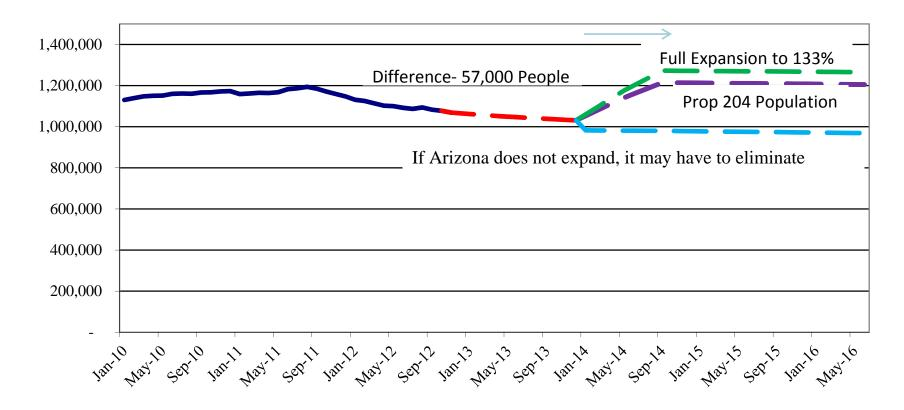
# Medicaid Coverage Protections

- □ *Circuit Breaker* proposal includes requirement that if federal funding decrease below 80% for childless adults, coverage terminates.
- □ *Funding Source* Executive proposal includes hospital assessment to cover state costs associated with Prop 204; replace City of Phoenix assessment and frees up State monies to fund other needs
- □ *Pursue payment modernization opportunities* update 22 year old inpatient payment system.

### Profile of Childless Adults

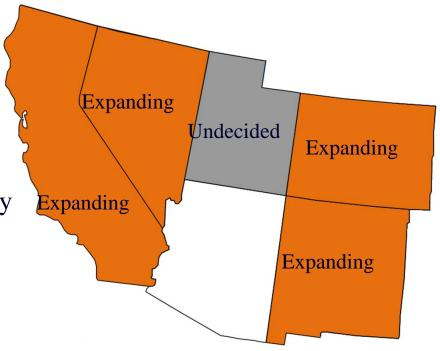
Diagnosis	Members	Cost
Injuries/Trauma	65,095	\$163 m
Heart - circulatory	53,087	\$147 m
Digestive system disease	52,921	\$112 m
Cancer	18,766	\$76 m
Diabetes and kidney disease	28,981	\$49 m
Respiratory Disease	73,047	\$85 m

# Relatively Minor Tweak to Populations Already Covered by Arizona Voters



# Governor's Plan Will Maintain Arizona's Economic Competitiveness

- □ Almost all of Arizona's neighboring states are expanding.
- Arizona is mainly restoring coverage previously provided under Prop. 204.
- Not adopting the Governor's plan exposes Arizona to uncompensated care costs that will impact the cost and quality of care.
- ☐ This cost will hurt Arizona in economic competition with other states.
- □ Taxes from non-expanding states will fund Medicaid growth in expanding states creating a wealth shift.



# Local Efforts to Shore Up Arizona's Healthcare Industry are Temporary

Item	Local Match	Federal Match
Safety Net Care Pool Maricopa	\$36.7 million	\$70.2 million
Safety Net Care Pool UMC & PCH	\$77.2 million	\$147.8 million
Phoenix Provider Tax	\$109.0 million	\$208.6 million
Total	\$222.9 million	\$426.6 million

These efforts end on 12/31/13

#### Governor's Plan Provides Stable Solution

	FY 2014	FY 2015	FY 2016
State Match Increase	\$27 million	\$154 million	\$105 million
Provider Assessment	(\$82 million)	(\$256 million)	(\$224 million)
Increase in Existing Premium Tax	(\$7 million)	<u>(\$34 million)</u>	(\$36 million)
Net Impact on GF	(\$62 million)	(\$136 million)	(\$155 million)
Federal Match	\$337 million	\$1.556 billion	\$1.712 billion

### Governor's Plan is the Right Choice for AZ

- □ *Honor the will of the Voters*. Arizonans have twice voted to approve coverage for low-income Arizonans up to 100% FPL.
- □ *Keeps Arizona Economically competitive*. Today, Arizona families and businesses bear the cost of uncompensated care; states that expand Medicaid have competitive advantage.
- □ **Protect rural, safety net and healthcare infrastructure.** AHCCCS is part of the broader healthcare system; the impact of "doing nothing" will be felt by all Arizonans.
- □ AHCCCS part of sustainability solution. Healthcare financing is a national policy dilemma that requires a federal solution. AHCCCS is nationally recognized system and similar efficiency levels should be achieved elsewhere.
- □ Achieve healthier Arizona. New England Journal of Medicine found AHCCCS coverage saves lives; being insured by AHCCCS supports lower costs of care for patients.

### AHCCCS is part of the Solution

- □ Conservative managed care principles based on competition and choice
- □ "Gold Standard" for managed care
- □ Error rates well below national average
- □ Quality performance measures above national averages
- □ #1 ranking nationally for Medicaid Developmentally Disabled program United Cerebral Palsy 2012 Report
- ☐ High member satisfaction less than 3% switch plans
- □ Strong Competition to participate in the program
- One of the highest rates of community placement nationally for those at risk of institutionalization (84% living at home or in community)
- □ National leader in Integrated delivery system for Dual eligible population
- □ Very strong provider participation rates NO "Medicaid mills"



# **AHCCCS** Program Integrity

- □ AHCCCS maintains strong focus on program integrity
- ☐ Agency created central Office of Inspector General
- Even with 31% reduction in agency staff, resources dedicated to program integrity have increased, establishing 22 new positions
- □ Signed contract with Data analytics vendor
- ☐ Had 3rd lowest error rate of 17 states in national study
- □ 1.1% eligibility error rate State Auditor General
- □ Conducted two significant date of death analysis, minimal findings, cited as model
- Developed and distributed 3 training modules staff on identifying and addressing program integrity issues for health plans, members and providers
- □ Established eligibility match process with county jails
- ☐ Match with MVD photos 1 million images per month
- □ Audit of \$3.2 billion in payments by outside vendor recovered only \$2,200
- □ Program Integrity Results for FY 2012:
  - 25 Total Convictions
  - \$960 million in Total Cost Avoidances and Recoveries



